

SYGEF PVDF

Premier quality with outstanding performance

Polyvinylidene fluoride welded system for industrial applications



The SYGEF PVDF systems enable optimized processes.

The system

The System for highly demanding applications

Superior purity, outstanding chemical and temperature resistance

We are dedicated to designing, manufacturing and marketing piping systems for the safe and secure treatment or conveyance of different qualities of water, liquids and chemicals. Customers rely on our 40+ years experience in Fluoropolymers, our state-of-the-art production technology and our global presence with a worldwide service and training offering. In close collaboration with end-customers and based on their high requirements, GF Piping Systems introduced the SYGEF family – specified PVDF system based on certified raw material. SYGEF is the optimal choice for highly demanding applications on the industrial field.

Individuality – From the planning stage to installation

SYGEF Standard (PVDF)

The single-bagged and reliable transport solution for chemical and water applications – even at high temperatures. Defined manufacturing conditions and a high performance raw material ensure the suitability for harsh environments as encountered in disinfection and chemical transport.

SYGEF Plus (PVDF HP)

The double-bagged, high purity (HP) piping system offers additional opportunities for highly demanding applications like conveying hot ultrapure water (HUPW) for microelectronic industries. By manufacturing, cleaning and packing under cleanroom conditions up to ISO class 5 (100), SYGEF Plus achieves an excellent surface finish, superior leach out characteristics and stringent particle control combined with high reliability and product lifetime.



Pipes

-

Valves

Quality control and assurance

SYGEF systems warrant 100% traceability through our computer aided quality production, packaging and labeling from raw material to the end product.

Fittings

Temperature and chemical resistance

SYGEF systems are reliable for difficult applications with high temperatures and aggressive chemicals. Through our service team we offer individual support to match your material requirements.





Main benefits

Complete system range

- One-stop-shopping
- · Including pipes, fittings, valves and automation
- Proven jointing technologies
- · Worldwide service: customizing, machine rental pool, training and sales support
- System lifetime warranty*

Total plastic solution

- · Outstanding temperature range
- · Excellent chemical resistance and purity
- Extremely smooth surface finish
- · Rouging- and corrosion-free
- Excellent abrasion resistance
- UV and weather resistant
- No electric conductivity
- · Low thermal conductivity

High purity application

- Virgin raw materials
- · No additives, stabilizers or pigments
- Outstanding leach-out values
- · Fully controlled clean room production
- 100 % traceability and audited by an independent external company





Automation

Jointing technology



Customizing and training

Technical support

For any successful installation a good technical support is the key factor. A team of experts is available for individual assistance all around the world.

Customizing

The focus of our worldwide located customizing teams is manufacturing custom parts for special systems. Standardized processes guarantee the highest level of quality.

Technical documentation

Our extensive expertise of more than 50 years is fully documented in detail in our technical manuals, planning fundamentals and application guides.

Training courses and on-site training

We offer a wide range of training courses that provide participants an excellent opportunity to gain confidence in working with our products and proven jointing technologies.

Online and mobile calculation tools

Our numerous online and mobile calculation tools in many different languages support our customers in configuring and commissioning automation products.

Digital libraries

The libraries cover three key areas for the design, creation and maintenance of a project: Building Information Modeling, the Plant Design Software and the CAD Library, helping you reduce costs and construction times.

* Detailed information regarding the warranty can be found under: www.gfps.com - Planning Fundamentals



Completely controlled process

The SYGEF High Purity Chain

2

Manufacturing

Manufacturing of SYGEF Plus products is done under clean room class 5 (100) conditions by using completely controlled processes. During the whole production process the inner surface area of pipes, fittings and valves are only in contact with air of clean room class 5 (100).

Raw material

SYGEF starts the journey with the highest available quality raw materials. Our suppliers provide analytical proof of compliance with the highest specifications for every shipment. Once the raw materials enter our plant, GF performs extensive incoming goods inspection. This assures that only raw materials fulfilling the strict requirements are released for production.

Quality control

A very detailed and unique QSsystem has been implemented to ensure the highest level of quality. It is directly linked to the manufacturing of the complete SYGEF range and includes a 100% inspection of every product to ensure maximum performance including visual inspection, valve packaging and valve seat-tests. The high purity chain is made up of six links. Each one plays its important role Manufacturing a product that achieves the lowest possible levels of particle contamination, TOC, anionic and cationic contamination, ultimate surface finish is the result of the relevant links. But it does not stop here. When the product leaves our state-of-the-art warehouse it is delivered to you in protective packaging.

Finally the installation is supported by the most advanced and established welding technology in existence. This technology combined with years of installation training experience make the most of the product when it is installed.

Cleaning & packing

Highest purity through consistent cleaning of all SYGEF Plus products is achieved by using $18M\Omega$ pure water and special cleaning devices under clean room class 5 (100) conditions. All products are packaged under selected and strictly monitored process conditions to avoid contamination. Pipes are capped and all SYGEF Plus components are double bagged with a high quality, certified clean bagging material.

Logistics

SYGEF products are stored in a separate warehouse for pipes, fittings and valves with distribution centers located worldwide. To avoid damage of SYGEF pipes GF has designed special wooden boxes for storage and transportation. This ensures that the highest possible quality and safety during transportation to the customer is ensured.

Installation & services

With broad selection of system specific state-of-the-art welding equipment GF is offering proprietary IR welding technology up to d450mm. Enhanced by industry leading weld bead inspection the highest quality and most reliable system is ensured. Project support including design, installation training and worldwide located service centers completing the high purity chain.

High tech factory Ettenheim / Germany

SYGEF Cleanroom Production

All SYGEF components are manufactured in the world's largest cleanroom factory for fluoropolymer products in Ettenheim

GF Piping Systems played a major role in establishing the relevant standards SEMI F40, F48 and F57 for polymer component testing. Due to long experience and continuous improvements SYGEF Plus pipes, fittings and valves are exceeding these requirements to increase our customers' yield. SYGEF Plus products are strictly fulfilling the strong requirements of the IRDS roadmap* in order to be prepared for upcoming, even more demanding processes in the future.

Fully controlled environment

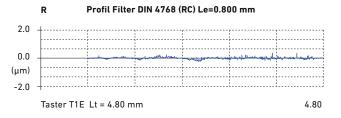
The SYGEF production area includes 5600m² cleanroom: 4000m² class 7 (10000), 1000m² class 6 (1000) and 600m² class 5 (100) in operation. All cleanrooms are continuously monitored and audited internally and by external companies. The microbiological and specified particle measurements are fully documented with a unique quality assurance (QA) system.

Ultrapure water plant

Cleaning and rinsing of components with water of impeccable quality assures a constantly high level of cleanliness. SYGEF Plus products are subject to regular leach-out controls. Elementary system impurities like metals, anions and TOC** are constantly monitored to exceed SEMI F57 requirements to warrant the highest possible system performance in use.

Surface quality

Smooth surfaces are achieved due to special equipment design, proper tooling material's selection, mirror finish surface of inner cores and preventive maintenance schedule. Thereby for all SYGEF Plus products the inner surface roughness according SEMI F57 is surpassed.



Inner surface roughness measured at a SYGEF Plus T90° equal d250 SDR33 / PN10 $\,$



Process expertise

Operating staff has in-depth process knowledge and over 45 years of experience in manufacturing products under strictly controlled cleanroom conditions. With regular internal trainings we ensure that our production team keeps always the highest performance and has the latest insights. All the injection molding machines and extrusion lines are developed by using the latest innovations and technologies.

Quality Assurance

The safe delivery to jobsite and traceability of the finished product back to the raw material batch are ensured through completely controlled processes. All relevant data are archived in an internal QA database and electronically available for statistical researches.

Safe and reliable system

Quality control is an integral part in every step of the high purity chain. Therefore each SYGEF Plus component is 100% visually inspected, including overall cleanliness, surface appearance and imperfections in accordance to internal specifications.

All mechanical testing takes place in matchless Swiss federally accredited lab facility and external certificated labs. Together with unsurpassed installation equipment GF Piping Systems is superior regarding ovality, internal stress level and warpage. These key factors are able to influence the weld strength which leads to a longer system lifetime and a higher safety.



* IRDS: International Roadmap for Devices and Systems ** TOC: Total Organic Carbon

System range

More Than a System

With a constant focus on maximum reliability and safety the SYGEF system assures a sustained high level of product quality and outstanding performance for high-end applications. By using certified and completely controlled manufacturing processes the SYGEF products are manufactured according to all relevant specifications and these procedures are regularly audited and evaluated to achieve continuous improvement. Our customers can be assured that their needs are met or exceeded and that the products comply with all necessary standards.

Products		d	16	20	25	32	40	50	63	75	60	110	125	140	160	200	225	250	280	315	355	400
	SDR	DN PN	10	15	20	25	32	40	50	65	80	100	100	125	150	200	200	250	250	300	350	400
	21	16																				
Pipes	33	10																				
Socket fusion fittings		16																				
Butt fusion fittings (IR and BCF compatible)	21	16																				
	33	10																				
		16																				
Ball valves		10																				
		16				u	oon	req	uest													
Diaphragm valves		10																				
Butterfly valves		10																				
		16																				
Check valves		10																				
Pressure regulating valves		10																				
Ventilating- and bleed valves		16																				
Automation																						
Flanges																						
Flange seal																						
Pipe clips																						
IR fusion machine																						
BCF fusion machine																						
Butt fusion machine*																						
Socket fusion machine																						
			1					1														

SYGEF Standard and SYGEF Plus system range

SYGEF Standard

* Technically possible but not recommended for SYGEF PVDF



System specifications





Standards: ISO P DIN (ANSI (IIS)

	SYGEF Standard		SYGEF Plus						
Material Color	PVDF		virgin High Purity PVDF (PVDF-HP)						
	opaque		opaque						
Density	~1.78 g / cm³ (EN ISO 1183) 0.12–0.18 mm / m K (DIN 53752)		\sim 1.78 g / cm ³ (EN ISO 1183)						
Thermal expansion coefficient	0.12 – 0.18 mm/ m K (Din 53752) 0.19 W/m K (EN 12664)		0.12–0.18 mm / m K (DIN 53752)						
Thermal conductivity at 23 °C Yield stress at 23 °C			0.19 W/m K (EN 12664)						
Tensile e-modulus at 23 °C	\geq 48 N / mm ² (EN ISO 527)		\geq 48 N / mm ² (EN ISO 527)						
	≥ 1 800 N / mm ² (EN ISO 527/AS	TM D790)	\geq 1 800 N / mm ² (ISO 527/ASTM D790)						
Charpy notched impact strength at 23 °C	≥ 8 kJ / m ² (EN ISO 179)		≥ 8 kJ / m ² (EN ISO 179)						
Dimensions	d16–d315 in accordance to ISO		d20-d400 in accordance to ISO 10931						
Temperature rating	from -20 °C to 140 °C (-4 °F to 284 °F)								
Production	- Pipes: extruded		- Pipes: extruded						
	- Fittings: injection moulded / m		 Fittings / Valves: injection moulded / 						
	- Valves: injection moulded (add	itional oil	machined						
	free treated and paint compati free)	ble / silicon	 Produced under clean room class 5 (100) conditions. Subsequent assembling, quality inspection and cleaning by using 18MΩ pure water under clean room conditions class 5 (100). 						
Surface finish	Inner surface Ra < 0.5 µm (20µi	n)	Inner surface (PN10/ SDR33):						
Compliant to Semi F57	for injection moulded and extru	ded	d ≤ 225 Ra ≤ 0.2 μm (8μin)						
	components		d = 250 Ra ≤ 0.3 µm (12µin)						
			d280–315 Ra ≤ 0.4 μm (16μin)						
			d355–450 Ra ≤ 0.65 µm (26µin)						
			for injection moulded and extruded components						
Internal stress	Pipes: ≤ 2.5 N / mm ² ; stress relie	eved by therma	al annealing during manufacturing						
Material and product approvals	DIBt	-	SEMI F57						
Hateriat and product approvato	FM-4910 listed cleanroom mate	rial	FM-4910 listed cleanroom material						
	FDA CFR 21 177.2510: EU 10/20	011	DIBt						
	USP 25 class VI (physiological n	on-toxic)	FDA CFR 21 177.2510; EU 10/2011 USP 25 class VI (physiological non-toxic)						
	ASME BPE	,							
			ASME BPE						
Packing	Pipes capped and multiple com	onents	Pipes capped and each component						
lacking	single bagged in a specified bag		double bagged in a specific inner and outer bag						
	single bagged in a specified bag		under clean room class 5 (100) conditions						
Marking and labeling	All components are embossed with a permanent identification during the production								
	process to ensure full traceabili	•							
	- Brand name - I	_ot No.							
	Material - Product desc		ntion						
	- Dimensions - Article number		•						
	- Pressure rating - Standard and								
			i approvats						

Approvals / Acceptance:

9



Jointing methods

Convincing Welding Technologies

A diverse range of innovative and intelligent welding solutions is enriched with global training and service offerings

As a pioneer in the field, GF Piping Systems has always placed a very high priority on developing innovative jointing techniques to fulfill specific requirements and materials in use. Simplicity in application, chemical resistance, thermal stability and long-term weld strength are the key drivers in our jointing technologies. With a global jointing training program, international machine rental and a worldwide network of service centers, our customers benefit from our expertise and practical experience.

Welding technology

Socket fusion –

the strong connection

The fast and reliable solution to produce heavy-duty connections, in the workshop or the field.

Butt fusion –

the economical connection


Economical and flexible fusion especially for larger diameters. From manual machines to full CNC control with traceability.

IR- (Infrared) fusion – the fast, clean connection

Fast, repeatable and clean welds via non-contact heating. Full traceability of the welding process, with user guidance.

BCF-Plus fusion – the smooth connection

Bead and Crevice Free jointing with the highest weld factor, lowest stress and completely smooth fusion zone without any intrusions.



For more information about training courses from GF Piping Systems please contact our local sales companies.

SYGEF system

Key **Products** Specially Designed for You

Continuous improvements and new developments assure a maximum level of quality to our customers. The SYGEF Plus system offers very unique key products which are specially designed by GF Piping Systems to fulfill even the highest requirements in segments like Microelectronic, Energy and Chemical Process Industry.



System up to d400

- Completely controlled processes from raw material to installation
- Overall system reliability, purity and safety
- Wide range of pipes, fittings, valves, automation and accessories
- Stress reduced pipes
- SEMI F57 conformity •

High purity union

- Special HP design with unique positioning of the sealing
- Defined tightening for optimal deforming of the O-ring
- · Crevice and dead space free to avoid bacterial growth
- · Full plastic design without metal parts
- In accordance with ASME-BPE

High purity diaphragm valves

- Maintenance free during temperature cycles due to full plastic design
- Maximized purity due to minimized dead legs and manufacturing in clean room class 5 (100)
- Double flow rate compared to other diaphragm valves

Pressure regulating valves (PRV)

- Special HP-version with patented elastomer-free piston - no abrasion
- Valve assembly without metal screws for safer operation
- · Compact and intelligent modular design
- Easy maintenance through replaceable cartridge

Automated IR fusion machines

- · Minimized operator errors through automated fusion process
- More free space for complex installations
 - Easy and interactive handling
- · Reduced cooling time through active cooling (IR-315 A)

Ultrasonic flowmeter

- Noninvasive clamp-on design enables contamination free flow measurement
- Easy to retrofit minimum downtime
- Real time monitoring
- Clean solution no contact with medium
- Economic solution









Specifications

Exceeding Your Standards of Quality

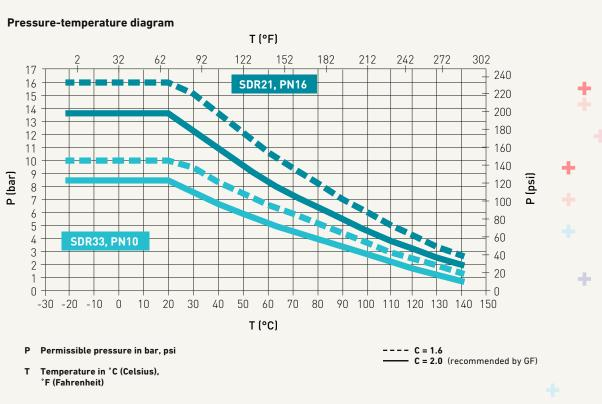
Technical specifications with focus on pressure, temperature and high purity attributes

Excellent pressure/temperature performance

SYGEF PVDF is a thermoplastic fluoropolymer with a melting point above 175 °C and a wide service temperature range from -20 °C to 140 °C. SYGEF systems are ideal for use in aggressive chemical or ultrapure water systems since they are generally considered inert, have high strength and stiffness, and are readily weldable into system components.

Sterilization / sanitization / cleaning

Due to its outstanding material properties, our SYGEF systems are suitable for a broad range of sterilization or cleaning methods using steam, hot water, ozone and chemicals.



The pressure/ temperature curve based on medium water, operating temperature of 20°C, valid life time of 25 years and the design factor of C = 2.0 or C = 1.6 respectively

More information regarding technical specifications can be found online in our planning fundamentals: www.gfps.com

Chemical resistance

For Your Operational Safety



Professional material technology

Polyvinylidene fluoride (PVDF) – a high quality material

Chemical resistance at 20 °C (Applications can be very dependent on the concentration)			illy crys rmoplas			phous plastics	Stainless steel		
Media	Chemicals	PVDF	PE	PP	PVC-U	PVC-C	1.4401 316	1.4301 304	
	HNO ₃ ≤ 25 %	+	0	0	+	+	0	0	
Oxidizing acids (HNO ₃ , H ₂ CrO ₄ , H ₂ SO ₄ , etc.)	25 % <u><</u> HNO ₃ <u><</u> 65 %	+	0	-	0	+	0	0	
	H ₂ CrO ₄ aqueous solution	+	0	0	ο	0	0	0	
	$H_2SO_4 \le 70\%$	+	+	+	+	+	-	-	
	$70\% \le H_2SO_4 \le 96\%$	+	-	-	+	+	-	-	
Non oxidizing acids (HCl, HF, etc.)	HCl <u>≤</u> 30 %	+	+	+	+	+	0	-	
	HF <u><</u> 40 %	+	+	+	+	-	0	-	
	40 % <u><</u> HF <u><</u> 75 %	+	+	+	-	-	-	-	
Organic (formic acid, acetic acid, citric acid, etc.)	HC00H <u><</u> 25 %	+	+	+	+	+	0	-	
	25 % <u><</u> HCOOH <u><</u> tech. pure	+	+	+	+	-	0	-	
	CH₃COOH <u><</u> 50 %	+	+	+	+	+	0	-	
	50 % < CH ₃ COOH < tech. pure	+	+	+	0	-	0	-	
	С ₃ Н ₄ ОН (СООН) ₃	+	+	+	+	+	0	-	
Bases	Inorganic (NaOH, KOH, etc.)	-	+	+	+	0	+	+	
	Organic (amine, imidazole, etc.)	-	+	+	0	-	0	0	
Salts	NaCl, FeCl ₂ , FeCl ₃ , CaCl ₂ , etc.	+	+	+	+	+	0	0	
Halogens	Chlorine, bromine, iodine, (no fluorine)	0	-	-	0	0	0	-	
Fuels/oils	Aliphatic hydrocarbons	+	0	0	+	0	+	+	
	Aromatic hydrocarbons	+	-	-	-	-	+	+	
Solvents	Chlorinated hydrocarbons	0	-	-	-	-	0	0	
	Ketones	ο	+	+	-	-	+	+	
	Alcohols	+	+	+	о	-	+	+	
	Esters	ο	0	0	-	-	+	+	
	Aldehydes	-	+	+	-	-	+	+	
Phenols	Phenol, Cresol, etc.	+	+	+	-	-	+	-	

+ resistant 0 conditionally resistant, please consult us - not resistant

Please note: The above list is only intended as a guideline and does not replace an indepth review of material suitability for the particular application. The information is based on our experience and is state of the art. These data are general indicators only. In practice, however, other factors such as concentration, pressure and jointing technology must also be taken into consideration. The technical data are not binding and are not expressly warranted characteristics of the goods.

Please contact us for help in selecting the right materials.

The smarter way of automation

Automation made easy

A unique system-based approach that bundles and integrates competencies, knowledge, best-in-class resources and technologies

With an innovative product portfolio in the field of measurement, control and actuation devices, GF Piping Systems consistently follows its system approach. The complete solution combines measurement, control and actuation technology together with high quality piping systems and represents a unique form of product and competence bundling. The system-integrated devices that measure values such as temperature, pressure and flow delivering accuracy, productivity, reliability and safety to customers in a wide range of industries. Providing the entire range of automation technology from simple instrument panels to complex measurement installations, GF Piping Systems has not only the product resources and the technical expertise, but also the global service and support infrastructure needed to meet the high customer requirements.



Applications

As Versatile as Your Applications

Leading applications enabled by safe and reliable systems adapted to fit the needs of highly demanding industries

GF Piping Systems develops customized best-in-class solutions, aligned to the specific requirements of our customers in various sectors of industry, enabling profitable operation. With our system knowledge and product expertise, we support our customers during the planning process, the sustainable realization of the projects and provide valuable added services. Expertise in developing and producing piping systems, combined with profound industry and market knowledge, based on longstanding experience, makes GF Piping Systems an uniquely qualified and professional partner for our customers.

Microelectronics

Ultrapure water (UPW) is the lifeblood of semiconductor wet processing. SYGEF Plus system manufactured out of PVDF high purity material added with latest IR welding technology offers an industrial benchmark solution with excellent leach-out values and no rouging.

Energy

High voltage direct current (HVDC) transmission is used because of its efficiency with less power loss. Through its thermal resistivity SYGEF systems are well suited to conduct the deionized water in cooling systems to dissipate the generated heat. Custom solutions offered by GF Piping Systems.

Food & beverage

Lighter and corrosion-resistant compared to stainless steel SYGEF is ideal for the conveyance of food. With FDA conform BCF-welding a smooth and reliable connection is warranted. Maintenance cycles and lifetime are maximized to achieve highest system efficiency.













Chemical process industry

SYGEF is uniquely equipped to provide a broad and versatile solution for the safe conveyance of aggressive chemicals in extreme conditions. The excellent life span for temperatures up to 140°C including UV-resistance even allows outside installation.

Water treatment

With noticeably better water balance compared to steel, SYGEF enables the right water quality for any WT application like drinking water, industrial effluent treatment or filling and emptying of tanks which are required in manufacturing and processing plants to store liquid media.

Pharmaceutical

Down to the lowest pH values the excellent chemical resistance of SYGEF provides a highquality and cost-effective alternative evento high-performance stainless steel or Titanium alloys. With BCF welding purest water conveyance, minimal microbiological growth and endotoxin risk is ensured.



Worldwide at home

Our sales companies and representatives ensure local customer support in more than 100 countries.

www.gfps.com

Argentina / Southern South America Georg Fischer Central Plastics Sudamérica S.R.L. Buenos Aires / Argentina Phone +54 11 4512 02 90 gfcentral.ps.ar@georgfischer.com www.gfps.com/ar

Australia George Fischer Pty Ltd Riverwood NSW 2210 Phone +61 (0) 2 9502 8000 australia.ps@georgfischer.com www.gfps.com/au

Austria Georg Fischer Rohrleitungssysteme GmbH 3130 Herzogenburg Phone +43 (0) 2782 856 43-0 austria.ps@georgfischer.com www.gfps.com/at

Belgium / Luxembourg Georg Fischer NV/SA 1600 Sint-Pieters-Leeuw / Belgium Phone +32 (0) 2 556 40 20 Fax +32 (0) 2 554 34 26 be.ps@georgfischer.com www.afps.com/be

Brazil Georg Fischer Sist. de Tub. Ltda. 04571-020 São Paulo/SP Phone +55 (0) 11 5525 1311 br.ps@georgfischer.com www.gfps.com/br

Canada

Canada Georg Fischer Piping Systems Ltd Mississauga, ON LST 2B2 Phone +1 (905) 670 8005 Fax +1 (905) 670 8513 ca.ps@georgfischer.com www.gfps.com/ca

China

Georg Fischer Piping Systems Ltd Shanghai 201319 Phone +86 21 3899 3899 china.ps@georgfischer.com www.gfps.com/cn

Denmark / Iceland

Georg Fischer A/S 2630 Taastrup / Denmark Phone +45 (0) 70 22 19 75 info.dk.ps@georgfischer.com www.gfps.com/dk

Finland Georg Fischer AB 01510 Vantaa Phone +358 (0) 9 586 58 25 Fax +358 (0) 9 586 58 29 info.fi.ps@georgfischer.com www.gfps.com/fi

France Georg Fischer SAS 95932 Roissy Charles de Gaulle Cedex Phone +33 (0) 1 41 84 68 84 fr.ps@georgfischer.com www.qfps.com/fr

Germany Georg Fischer GmbH 73095 Albershausen Phone +49 (0) 7161 302 0 10 de os@georgfischer.co info.de.ps@georgfischer.com www.gfps.com/de

India Georg Fischer Piping Systems Pvt. Ltd 400 083 Mumbai Phone +91 22 4007 2000 Fax +91 22 4007 2020 branchoffice@georgfischer.com www.gfps.com/in

Indonesia PT Georg Fischer Indonesia Karawang 41371, Jawa Barat Phone +62 267 432 044 Fax +62 267 431 857 indonesia.ps@georgfischer.com www.gfps.com/id

Italy Georg Fischer S.p.A. 20864 Agrate Brianza (MB) Phone +39 02 921 86 1 Fax +39 02 921 86 24 7 it.ps@georgfischer.com www.gfps.com/it

Japan Georg Fischer Ltd 530-0003 Osaka Phone +81 (0) 6 6341 2451 jp.ps@georgfischer.com www.gfps.com/jp

Korea Georg Fischer Korea Co. Ltd Unit 2501, U-Tower 120 Heungdeok Jungang-ro (Yeongdeok-dong) Giheung-gu, Yongin-si, Gyeonggi-do Phone +82 31 8017 1450 Fax +82 31 217 1454 kor.ps@georgfischer.com www.dfps.com/kr www.gfps.com/kr

Malaysia George Fischer (M) Sdn. Bhd. 41200 Klang, Selangor Darul Ehsan Phone +60 (0) 3 3122 5585 Fax +60 (0) 3 3122 5575 my.ps@georgfischer.com www.gfps.com/my

Mexico / Northern Latin America Georg Fischer S.A. de C.V. CP 66636 Apodaca, Nuevo Leon / Mexico Phone +52 (81) 1340 8586 Fax +52 (81) 1522 8906 mx.ps@georgfischer.com www.gfps.com/mx

Middle East

Georg Fischer Piping Systems (Switzerland) Ltd Dubai / United Arab Emirates Phone +971 4 289 49 60 gcc.ps@georgfischer.com www.gfps.com/int

Netherlands Netherlands Georg Fischer N.V. 8161 PA Epe Phone +31 (0) 578 678 222 nl.ps@georgfischer.com www.gfps.com/nl

New Zealand Georg Fischer Ltd 5018 Upper Hutt Phone +04 527 9813 Fax +04 527 9834 nz.ps@georgfischer.com www.gfps.com/nz

Norway Georg Fischer AS 1351 Rud Phone +47 67 18 29 00 no.ps@georgfischer.com www.gfps.com/no

Philippines George Fischer Pte. Ltd. Philippines Representative Office 1500 San Juan City Phone +632 571 2365 Fax +632 571 2365 sgp.ps@georgfischer.com www.gfps.com/sg

Poland Georg Fischer Sp. z o.o. 05-090 Sekocin Nowy Phone +48 (0) 22 31 31 0 50 poland.ps@georgfischer.com www.gfps.com/pl

Georg Fischer Piping Systems (Switzerland) Ltd 020257 Bucharest - Sector 2 Phone +40 (0) 21 230 53 80 ro.ps@georgfischer.com www.afps.com/int

Russia Georg Fischer Piping Systems (Switzerland) Ltd Moscow 125040 Phone +7 495 748 11 44 ru.ps@georgfischer.com www.gfps.com/ru

Singapore George Fischer Pte Ltd 528 872 Singapore Phone +65 6747 0611 Fax +65 6747 0577

sgp.ps@georgfischer.com www.gfps.com/sg

Spain / Portugal Georg Fischer S.A. 28046 Madrid / Spain Phone +34 (0) 91 781 98 90 es.ps@georgfischer.com www.gfps.com/es

Sweden Georg Fischer AB 117 43 Stockholm Phone +46 (0) 8 506 775 00 info.se.ps@georgfischer.com www.qfps.com/se

Switzerland Georg Fischer Rohrleitungssysteme (Schweiz) AG 8201 Schaffhausen Phone +41 (0) 52 631 3026 ch.ps@georgfischer.com www.gfps.com/ch

Taiwan Georg Fischer Co. Ltd San Chung Dist., New Taipei City Phone +886 2 8512 2822 Fax +886 2 8512 2823 www.gfps.com/tw

United Kingdom / Ireland George Fischer Sales Limited Coventry, CV2 25T / United Kingdom Phone +44 (0) 2476 535 535 uk.ps@georgfischer.com www.gfps.com/uk

USA/Caribbean Georg Fischer LLC 92618 Irvine, CA / USA Phone +1 714 731 8800 Fax +1 714 731 6201 us.ps@georgfischer.com www.gfps.com/us

Vietnam George Fischer Pte Ltd Representative Office Ho Chi Minh City Phone + 84 28 3948 4000 Fax + 84 28 3948 4010 sgp.ps@georgfischer.com www.uffes.com/vn www.afps.com/vn

International Mernational Georg Fischer Piping Systems (Switzerland) Ltd 8201 Schaffhausen / Switzerland Phone +41 (0) 52 631 3003 Fax +41 (0) 52 631 2893 info.export@georgfischer.com www.gfps.com/int

The information and technical data (altogether "Data") herein are not binding, unless explicitly confirmed in writing. The Data neither constitutes any expressed, implied or warranted characteristics, nor guaranteed properties or a guaranteed durability. All Data is subject to modification. The General Terms and Conditions of Sale of Georg Fischer Piping Systems apply.



700.671.641 GFD0_6217_4c (03.20) © Georg Fischer Piping Systems Ltd 8201 Schaffhausen/Switzerland, 2020